

Board of Directors' Meeting



Wednesday, September 8, 2021 10:30 AM



NMAA Board of Directors

September 2021



Small, Area A – Term Expires Dec. 31, 2022 Mr. Anthony Casados, Superintendent Chama Valley Independent Schools P.O. Drawer 10 Tierra Amarilla, NM 87575-0010 Phone: (575) 588-7285 Fax: (575) 588-7860 Email: acasados@chamaschools.org

Small, Area B – Term Expires Dec. 31, 2021 Mr. Matt Moyer, Superintendent Fort Sumner Municipal Schools 1001 E. Sumner Ave. Fort Sumner, NM 88119 Phone: (575) 355-7734 Fax: (575) 355-7716 Email: mmoyer@ftsumnerk12.com

Small, Area C – Term Expires Dec. 31, 2022 Mr. David Lackey, Superintendent Quemado Schools P.O. Box 128 Quemado, NM 87829 Phone: (575) 773-4700 Fax: (575) 533-4717 Email: dlackey@quemadoschools.org

Small, Area D – Term Expires Dec. 31, 2023 Mr. Lee White, Superintendent Loving Municipal Schools P.O. Box 98 Loving, NM 88256 Phone: (575) 745-2000 Fax: (575) 745-2002 Email: Iwhite@lovingschools.org

Large School District I Mr. Scott Elder, Superintendent

Albuquerque Public Schools P.O. Box 25704 Albuquerque, NM 87125-0704 Phone: (505) 880-3742 Fax: (505) 872-8855 Email: elder_s@aps.edu

At-Large – Term Expires Dec. 31, 2021 Mr. Martin Madrid, Superintendent Santa Rosa Consolidated Schools 344 Fourth Street Santa Rosa, NM 88435 Phone: (575) 472-3171 Fax: (575) 472-5609 Email: mmadrid@srlions.com

New Mexico School Boards Association

Mr. Terry Martin 113 Cooper Court Clovis, NM 88101 (575) 693-4781 email: terry.martin@clovis-schools.net Large, Area A – Term Expires Dec. 31, 2023 Mr. Daniel Benavidez, Superintendent Central Consolidated School District P.O. Box 1199 Shiprock, NM 87420 Phone: (505) 368-4984 Fax: (505) 368-5232 Email: benad@centralschools.org

Large, Area B – Term Expires Dec. 31, 2021 Mr. J.R. Null, Superintendent Artesia Public Schools 1106 W. Quay Ave. Artesia, NM 88210 Phone: (575) 746-3585 Fax: (575) 746-2373 Email: jrnull@bulldogs.org

Large, Area C – Term Expires Dec. 31, 2023 Mr. Travis Dempsey, Superintendent Gadsden Independent School District P.O. Drawer 70 Anthony, NM 88021 Phone: (575) 882-6200 Fax: (575) 882-6928 Email: tldempsey@gisd.k12.nm.us

Large, Area D – Term Expires Dec. 31, 2022 Dr. Arsenio Romero, Superintendent Los Lunas Schools 119 Luna Avenue Los Lunas, NM 87031 Phone: (505) 865-9636 Fax: (505) 865-4852 Email: aromero@Ilschools.net

Large School District II

Mr. Ralph Ramos, Superintendent Las Cruces Public Schools 505 South Main, Suite 249 Loretto Towne Centre Las Cruces, NM 88001-1243 Phone: (575) 527-5805 Fax: (575) 527-5805 Fax: (575) 527-5972 Email: rramos@lcps.net

NMAA Commission

Mr. Ernie Viramontes Las Cruces Public Schools 505 South Main, Suite 249 Loretto Towne Centre Las Cruces, NM 88001-1243 Phone: (575) 527-5812 Fax: (575) 527-6677 Email: eviramontes@lcps.net



NEW MEXICO ACTIVITIES ASSOCIATION BOARD OF DIRECTORS' MEETING



NMAA - Hall of Pride and Honor September 8, 2021 10:30 AM

NOTE: The Board will be hearing appeals prior to the regular meeting.

<u>AGENDA</u>

A= Action Item

D/I= Discussion/ Information Item

- I. Call Meeting to Order and Welcome Roll Call – Ascertain Quorum
 (A) Approval of Agenda
 (A) Approval of Minutes (June 2, 2021)
- II. Board Member Action (A) Large Area B

(A) At-Large

- III. NMAA Executive Director's Report
- IV. NMAA Financial Report

 (I) Annual Audit Report
 (D/I) NMAA Finance Report
- V. NMAA Activities Report
- VI. New Mexico Officials Association Report
- VII. Discussion/ Information Items (D/I) PED Liaison Update
 - (D/I) Participating at Schools other than those Attended
 - (D/I) Classification & Alignment Update
 - (D/I) Student Eligibility: Specialized Sports Training
 - (D/I) Student Eligibility: Virtual/Online Schooling
 - (D/I) Tennis: One vs. Two Weekends for State
 - (D/I) Basketball: Shot Clock
 - (D/I) Wrestling: Weight Classes
 - (D/I) Wrestling: Classifications
 - (D/I) Wrestling: Regional Tournaments

VIII. Action Items

- (A) Football: Film Requirement Expansion
- (A) Baseball: Bat Regulations
- (A) Golf: State Qualifying Standards

Alissa Wesbrook, Asst. to Exec. Dir. Anthony Casados, Board President Anthony Casados, Board President

Anthony Casados, Board President

Anthony Casados, Board President

Sally Marquez, Executive Director

Shannon Gilliland, CPA – Taylor Roth Shari Kessler-Schwaner, Business Mgr.

Tammy Richards, Assistant Director

Zac Stevenson, Comm. of Officials

Katrina Sandoval, Deputy Secretary Steve Dulfer, Parent Sally Marquez, Executive Director Scott Owen, Assistant Director Scott Owen, Assistant Director

Dusty Young, Associate Director Dusty Young, Associate Director Tyler Dunkel, Assistant Director

- (A) NMHSCA: All-Star Game Format
- (A) Track & Field: Fully Automatic Timing
- (A) Track & Field: Hytek Requirement
- (A) Out-of-Season Coaching: Contact on Saturdays
- (A) Out-of-Season Coaching: Middle / Jr. High Schools
- (A) Scholastic Eligibility: 8th Grade Clean Slate
- IX. Executive Session (Financial, Legal, Personnel)
- X. Consider Adjournment

Buster Mabrey, NMHSCA Sally Marquez, Executive Director Sally Marquez, Executive Director Sally Marquez, Executive Director Sally Marquez, Executive Director

Next Board of Directors' Meeting – December 2, 2021 (NMAA)

NMAA Board of Directors' Meeting June 2, 2021 10:00 a.m. Hall of Pride & Honor

Welcome - Meeting called to order by Mr. T.J. Parks, NMAA Board of Directors President, at 10:32 a.m. Ms. Alissa Wesbrook, NMAA Assistant to the Executive Director, conducted roll call and the following members were present:

Mr. Anthony Casados (Small Area A) Mr. Daniel Benavidez (Large Area A) Mr. Matt Moyer (Small Area B) Mr. T.J. Parks (Large Area B - President) Mr. David Lackey (Small Area C) Mr. Travis Dempsey (Large Area C) Mr. Lee White (Small Area D) Mr. Scott Elder (Large School District I) Mr. Ralph Ramos (Large School District II) Ms. Lesa Dodd (At-Large) Mr. Ernie Viramontes (NMAA Commission)

Not Present: Mr. Terry Martin (New Mexico School Boards Association) Mr. Fred Trujillo (Large Area D)

11 members were present representing a quorum.

Approval of the Agenda:

Mr. Parks asked for a motion to approve the agenda as presented. Mr. Benavidez made the motion to approve the agenda. Mr. Viramontes seconded the motion. A vote was taken and passed unanimously (11-0).

Approval of Minutes:

Mr. Parks asked for a motion to approve the minutes of the April 19, 2021 Board Meeting as presented. Mr. Casados made a motion to approve the minutes. Mr. Moyer seconded the motion. A vote was taken and passed unanimously (11-0).

Election of Board Members

Election of NMAA Board President & Vice President (2-year term) –Mr. Benavidez nominated Mr. Anthony Casados for NMAA Board President. Mr. Viramontes nominated Mr. Travis Dempsey for NMAA Board President. Ms. Dodd made a motion to cease nominations. Mr. Moyer seconded the motion. A vote was taken and Mr. Casados was elected as the new NMAA Board President for the next two-year term. Mr. Dempsey was elected as NMAA Vice President for the next two-year term.

NMAA Directors Report:

Ms. Sally Marquez, NMAA Executive Director, presented the NMAA Director's Report. She discussed three (3) items on her report: 1) congratulated Ms. Lesa Dodd and Mr. TJ Parks on their retirement and thanked them for their service on the NMAA Board and overall support of interscholastic athletics/activities; 2) discussed possible changes to the NMAA's championship trophies; and 3) thanked the Board and the NMAA staff for their support during this difficult year.

NMAA Financial Report

NMAA Finance Report - Ms. Shari Kessler-Schwaner, NMAA Business Manager, presented the 2020-2021 financial report. She discussed three (3) items on her report: 1) stated that traditional box reports would not be available until the next meeting due to the timing of events and lack of

final settlements from the venues that hosted many of the NMAA's championships; 2) provided basic information regarding the organization's current financial situation; and 3) stated that some unexpected revenues did come in from gate receipts for various fall and winter championships. Mr. Parks recommended an optional assessment applied to NMAA member schools to help make up the funds lost by the Association over the last two school years due to the pandemic.

2021-2022 NMAA Budget - Ms. Marquez presented the 2021-2022 NMAA Budget which included a 1.5% raise for staff. Mr. Parks asked for a motion to approve the 2021-2022 budget as presented. Mr. Casados made the motion to accept the 2021-2022 NMAA Budget. Mr. Moyer seconded the motion. A vote was taken and passed unanimously. (11-0)

NMAA Activities Report:

Ms. Dana Pappas, Commissioner of Officials, presented the activities report. She discussed four (4) items on her report: 1) reported on the communication efforts made to ensure activities liaisons and sponsors were informed throughout this difficult year; 2) stated the NMAA crowned champions in ESports at the end of April and that State FFA and State Bowling will take place in June; 3) provided an update pertaining to the NMAA Student Leadership Advisory Council; and 4) stated that the Annual Activities Council meeting will take place in person this fall.

New Mexico Officials Association Report:

Ms. Pappas presented the officials report. She discussed seven (7) items on her report: 1) stated that 18% of the NMOA's officials opted out this unique year; 2) provided information on the numerous webinars that have taken place throughout 2020-2021 in an effort to engage officials; 3) reported that the State Clinic will be held virtually in July with the Hall of Fame banquet taking place in September; 4) stated that the Referee Educational Forum will be held virtually in August; 5) provided information regarding updates to the NMOA Constitution and Athletic Officials Manual; 6) reported on the election cycle for the NMOA Executive Board and Supervisory Committee; and 7) thanked the assignors and athletic directors for their work in ensuring games were covered throughout this difficult year. Mr. Casados recommended that an emphasis again be placed on the NMAA's Compete with Class sportsmanship initiative in preparation for the 2021-2022 school year.

Discussion/Information Items

8th Grade Students - Ms. Marquez discussed an inquiry from coaches/athletic directors regarding a possible clean slate (scholastic eligibility) for 8th graders that do not participate at the high school level for next school year. Feedback included sticking with traditional scholastic eligibility guidelines to start the new year.

Summer Workouts/Camps for 2021 - Ms. Marquez discussed Summer Workouts/Camps for 2021 and how overnight travels would play in to these activities. Schools may hold summer activities beginning Memorial Day weekend, but due to the fact that Spring Sports are still ongoing and cannot stay overnight, summer workouts/camps cannot include overnight travel until June 28th.

Boarding School Eligibility - Ms. Marquez discussed a possible change to the current boarding school rule which allows for immediate varsity eligibility to student athletes when transferring and boarding at the new school. She stated modification to this bylaw would include granting immediate eligibility to out of state students only and allowing New Mexico students immediate eligibility to incoming 9th grade students as a one-time open enrollment choice. Feedback supported looking at possible adjustments to this bylaw and included questions/concerns with non-boarding schools offering boarding or housing for students.

Classification and Alignment for 2022-2024 - Ms. Marquez discussed 2022-2024 Classification and Alignment and provided information on preliminary enrollment numbers that would be used for the new block.

Action Items

Soccer: Sites for State Quarterfinals/Semifinals - Ms. Marquez presented a proposal to consider, beginning with the 2021-2022 school year, utilizing host school sites (higher seed) for the State Soccer Championships during the 1st Round, Quarterfinal and Semifinals. Only the Finals would be held at a centralized location for all classifications (boys and girls). Mr. Parks asked for a motion to accept the proposal as presented. Mr. Casados made the motion to accept proposal. Mr. Moyer seconded the motion. A vote was taken and passed unanimously (11-0).

Cross Country: Maximum Runners for Pre-State Meet (Referenda) - Ms. Marquez presented a proposal to amend Bylaw. 7.14.2 C to read: Teams are allowed to enter a maximum of nine (9) runners in the Pre-State and District Meet (only). Mr. Parks asked for a motion to accept the proposal as presented. Mr. Benavidez made the motion to accept proposal. Mr. Dempsey seconded the motion. A vote was taken and passed unanimously. (11-0)

NMOA/Football: Film Requirement (Referenda) - Ms. Pappas presented a proposal to add a bylaw to Section 7.15 (Football) of the NMAA Handbook which would state that coaches are required to submit game film to the NMAA/NMOA Football Hudl account for each varsity contest. Film can be raw game footage and need not be clipped. Deadlines for submission after each contest are: Thursday games – film must be submitted by 1:00 p.m. on Saturday; Friday games – film must be submitted by 1:00 p.m. on Saturday; Saturday games – film must be submitted by 1:00 p.m. on Saturday; Saturday games – film between one another if they so choose, but the intent of the account is for internal use by the NMAA/NMOA staff and officials. These accounts will be covered on the NMAA license and will not create a financial burden on the individual schools/coaches. Mr. Parks asked for a motion to accept the proposal as presented. Mr. Dempsey made the motion to accept proposal. Ms. Dodd seconded the motion. A vote was taken and passed unanimously (11-0).

Football: Class 2A Calendar - Mr. Dusty Young, NMAA Associate Director, presented a proposal to consider amending the calendar (Bylaw 7.15.6- Playoff Weeks) for Class 2A Football so that brackets for the state tournament are released at the same time as Class 3A-6A (Saturday of Week #18). Currently, the Class 2A brackets are released on the Saturday of Week #17. Mr. Parks asked for a motion to accept the proposal as presented. Mr. Casados made the motion to accept the proposal. Mr. Dempsey seconded the motion. A vote was taken and passed unanimously (11-0).

Executive Session

Mr. Parks asked for a motion to go into Executive Session at 12:04 p.m. to discuss financial, personnel, pending/possible legal matters, and the Executive Director's evaluation. Mr. Viramontes made the motion to enter into Executive Session. Mr. Benavidez seconded the motion. A roll call vote was taken and passed unanimously (11-0).

Yes/For	No/Against	Board Member Name
Yes		Mr. Anthony Casados (Small Area A)
Yes		Mr. Daniel Benavidez (Large Area A)
Yes		Mr. Matt Moyer (Small Area B)
Yes		Mr. T.J. Parks, Board President (Large Area B)
Yes		Mr. David Lackey (Small Area C)
Yes		Mr. Travis Dempsey (Large Area C)
Yes		Mr. Lee White (Small Area D)
Yes		Mr. Scott Elder (Large School District I)
Yes		Mr. Ralph Ramos (Large School District II)
Yes		Ms. Lesa Dodd (At-Large)
Yes		Mr. Ernie Viramontes (NMAA Commission)

Mr. Elder and Mr. Lackey left the meeting at 12:50 p.m.

Mr. Parks asked for a motion to exit out of Executive Session at 12:55 p.m. Mr. Parks stated no action was taken in Executive Session. Mr. Benavidez made the motion to exit out of Executive Session. Mr. White seconded the motion. A roll call vote was taken and passed unanimously (9-0).

Yes/For	No/Against	Board Member Name
Yes		Mr. Anthony Casados (Small Area A)
Yes		Mr. Daniel Benavidez (Large Area A)
Yes		Mr. Matt Moyer (Small Area B)
Yes		Mr. T.J. Parks, Board President (Large Area B)
Yes		Mr. Travis Dempsey (Large Area C)
Yes		Mr. Lee White (Small Area D)
Yes		Mr. Ralph Ramos (Large School District II)
Yes		Ms. Lesa Dodd (At-Large)
Yes		Mr. Ernie Viramontes (NMAA Commission)

Consider Approval of Executive Director's contract

Mr. Parks asked for a motion to approve Ms. Marquez's contract as Executive Director of the NMAA for a term of 3 years with a 1.5% raise for the 2021-2022 school year. Ms. Dodd made the motion to approve Ms. Marquez's contract. Mr. Dempsey seconded the motion. A roll call vote was taken and passed unanimously (9-0).

Yes/For	No/Against	Board Member Name
Yes		Mr. Anthony Casados (Small Area A)
Yes		Mr. Daniel Benavidez (Large Area A)
Yes		Mr. Matt Moyer (Small Area B)
Yes		Mr. T.J. Parks, Board President (Large Area B)
Yes		Mr. Travis Dempsey (Large Area C)
Yes		Mr. Lee White (Small Area D)
Yes		Mr. Ralph Ramos (Large School District II)
Yes		Ms. Lesa Dodd (At-Large)
Yes		Mr. Ernie Viramontes (NMAA Commission)

Other Business

Appointment of At-Large Board Member - Mr. Parks made a recommendation to table the appointment of the At-Large Board Member until the next Board of Directors' meeting which is scheduled for September 8, 2021. Mr. Moyer made the motion to table the appointment of the At-Large Board Member. Mr. Viramontes seconded the motion. A vote was taken and passed unanimously (9-0).

Consider Adjournment:

Mr. Parks asked for a motion to adjourn the meeting at 1:02 p.m. Mr. Ramos made the motion to adjourn the meeting. Mr. Benavidez seconded the motion. A vote was taken and passed unanimously (9-0).

The next regular Board Meeting is scheduled for September 8, 2021

2020-2021 ALL SPORTS

Income		Jul '20 - Jun 21		Budget	\$ Over Budget	% of Budge
	4111 · GATE RECEIPTS					
	4111-01 · GATE RECEIPTS (RESERVED) 4111-02 · COMP PASS 4111 · GATE RECEIPTS - Other	-360.00 0.00 350,210.00	0	.00 .00 28,000.00	-360.00 0.00	100.0% 100.0%
	Total 4111 · GATE RECEIPTS	349,850.00	-	128,000.00	222,210.00	273.6%
	4114 · SPONSORSHIPS	259,500.00		297,500.00	221,850.00	273.3
	4115-01 · BANQUET INCOME	0.00		0.00	-38,000.00	87.2
	4116 · T-SHIRT& CONCESSIONS	0.00		0.00	0.00	0.0
	4116S · SPIRIT SHIRT	0.00	0	00	0.00	
	4116 · T-SHIRT& CONCESSIONS - Other	105,500.00		4.000.00	0.00	0.0%
	Total 4116 · T-SHIRT& CONCESSIONS	105,500.00	-	94,000.00	11,500.00	112.2%
	4119 · WRESTLING ASSESSMENT FEES	5,615.00		10,000.00	11,500.00	112.29
Acres 64	4126 · CORPORATE SHARE	0.00		0.00	-4,385.00	56.29
Total Inco	me	\$ 720,465.00	\$		0.00	0.09
-			Ψ	529,500.00	\$190,965.00	136.19
Expense						
	6029 · MISCELLANEOUS EXP	0.00		1,000.00	-1,000.00	
	7011 · OFFICIALS/ADJUDICATORS	54,794.21		222,700.00		0.09
	7012 · EVENT PERSONNEL	2. 1. 2. 2. 2. 2. 2. 2. 2. 2. 2. 2. 2. 2. 2.		222,700.00	-167,905.79	24.69
	7012T · ATHLETIC TRAINER	10,711.26	25	,600.00	-14,888.74	
	7012 · EVENT PERSONNEL - Other	137,730.25		9,000.00		41.8%
	Total 7012 · EVENT PERSONNEL	148,441.51		354,600.00	-191,269.75	41.9%
	7013 · FACILITY COSTS	43,483.51		80,500.00	-206,158.49	41.9%
	7014 · SECURITY	23,552.58		55,300.00	-37,016.49	54.0%
	7015 · TROPHIES/MEDALS/AWARDS	35,241.05		35,700.00	-31,747.42	42.6%
	7017 · MEALS	6,846.97		13,800.00	-458.95	98.7%
	7018 · TRAVEL	3,887.32		3,300.00	-6,953.03	49.6%
	7021 · PROGRAMS/PRINTING	6,398.28		21,950.00	587.32	117.8%
	7022 · SUPPLIES & EQUIPMENT	24,518.19		51,450.00	-15,551.72	29.1%
	7023 · VISITING TEAM SHARE	0.00		0.00	-26,931.81	47.7%
	7024 · HOST SCHOOL SHARE	0.00		0.00	0.00	0.0%
	7025 · SCHOOL SHARE	-3,504.73		0.00	0.00	0.0%
	7026 · HOSPITALITY	-30.37		20,000.00	-3,504.73	100.0%
	7028 · WEIGHT MGT	6,400.00		and the second se	-20,030.37	-0.2%
	7031 · REUNION/HALL OF FAME EXPENSES	0.00		11,500.00	-5,100.00	55.7%
1.1.1.1	7114 · ARBITER FEES	903.85		10,000.00 0.00	-10,000.00	0.0%
otal Exper	-	\$ 350,932.37	\$	881,800.00	903.85	100.0%
	Net Income				-9000,007.03	39.8%
-		\$ 369,532.63	\$	(352,300.00)	\$721,832.63	-104.9%

\$	117,173.15	\$	(129,050.00)	\$	246,223.15	-	90.80%
φ	03,201.85	\$	252,050.00		-188,788.15		25.10%
\$	Contraction of the local division of the loc	-		-			100.00%
					-5,000.00		0.00%
							22.86%
					-6,314.94		20.579
					-1,200.00		0.009
					-1,782.74		28.69
					-1,251.80		85.86
					-11,827.16		27.44
			24,500.00		-15,543.12		36.56
			84,550.00		-63,099.06		25.37
	085.94					36.11% 24.47%	
			88,000.00		-72,578.70		17.52
	0.00		1,000.00		-1,000.00		0.00
Þ	180,435.00	\$	123,000.00		57,435.00		146.70
6	83,000.00 20,500.00		0.00 105,000.00 18,000.00		76,935.00 -22,000.00 2,500.00		100.00 79.05 113.89
	22.00	-	Budget	_	Over Budget	% of	Budget
	\$ 2,36 19,0	20,500.00 \$ 180,435.00 0.00 15,421.30 2,365.00 19,085.94 21,450.94 8,956.88 4,472.84 7,598.20 717.26 0.00 1,635.06 2,788.87 0.00 220.50 \$ 63,261.85	76,935.00 83,000.00 20,500.00 \$ 180,435.00 0.00 15,421.30 2,365.00 19,085.94 21,450.94 8,956.88 4,472.84 7,598.20 717.26 0.00 1,635.06 2,788.87 0.00 220.50 \$ 63,261.85	76,935.00 0.00 83,000.00 105,000.00 20,500.00 18,000.00 \$ 180,435.00 \$ 123,000.00 \$ 180,435.00 \$ 123,000.00 \$ 123,000.00 \$ 123,000.00 2,365.00 6,550.00 19,085.94 6,550.00 21,450.94 84,550.00 8,956.88 24,500.00 4,472.84 16,300.00 7,598.20 8,850.00 717.26 2,500.00 0.00 1,200.00 1,635.06 7,950.00 2,788.87 12,200.00 0.00 5,000.00 2,788.87 12,200.00 0.00 5,000.00 220.50 0.00	$\begin{array}{c ccccccccccccccccccccccccccccccccccc$	76,935.00 0.00 76,935.00 83,000.00 105,000.00 -22,000.00 20,500.00 18,000.00 -22,000.00 \$ 180,435.00 \$ 123,000.00 2,500.00 \$ 180,435.00 \$ 123,000.00 -72,578.70 0.00 1,000.00 -72,578.70 2,365.00 6,550.00 -4,185.00 19,085.94 6,550.00 -4,185.00 21,450.94 84,550.00 -58,914.06 8,956.88 24,500.00 -15,543.12 4,472.84 16,300.00 -11,827.16 7,598.20 8,850.00 -1,251.80 717.26 2,500.00 -1,782.74 0.00 1,200.00 -1,200.00 1635.06 7,950.00 -6,314.94 2,788.87 12,200.00 -9,411.13 0.00 5,000.00 -5,000.00 220.50 0.00 -5,000.00 2,505.00 -188,788.15 -188,788.15	$\begin{array}{c c c c c c c c c c c c c c c c c c c $

Net Income	\$	54,003.13	\$	(16,150.00)	\$	70,153.13	-3	34.39%
i omi Evhense	\$	13,511.87	\$	50,150.00		-36,638.13		26.94%
Total Expense	-	63.00	-	0.00	-	63.00		100.00%
7114 · ARBITER FEES		0.00		2,000.00		-2,000.00		0.009
7022 · SUPPLIES & EQUIPMENT		621.66		1,250.00		-628.34		49.73
7021 · PROGRAMS/PRINTING		0.00		100.00		-100.00		0.00
7018 · TRAVEL		228.79		1,000.00		-771.21		22.88
7017 · MEALS		1,866.70		2,000.00		-133.30		93.34
7015 · TROPHIES/MEDALS/AWARDS		0.00		2,500.00		-2,500.00		0.00
7014 · SECURITY		2,463.53		8,000.00		-5,536.47		30.79
7013 · FACILITY COSTS		3,891.40		8,300.00		-4,408.60		46.88
7012 · EVENT PERSONNEL - Other Total 7012 · EVENT PERSONNEL	3,46	5.15		00.00	-1,873. -2,534.		18.53% 57.75%	
7012 · EVENT PERSONNEL 7012T · ATHLETIC TRAINER	426	.25	23	00.00	1 070			17.51
Expense 7011 · OFFICIALS/ADJUDICATORS		4,376.79		25,000.00		-20,623.21		17.51
		67,515.00		34,000.00		33,515.00		198.57
4116 · T-SHIRT& CONCESSIONS Total Income		9,500.00		3,000.00	12	6,500.00		316.67
4114 · SPONSORSHIPS		31,000.00		31,000.00		0.00		100.00
4111 · GATE RECEIPTS		27,015.00		0.00		27,015.00		100.00
Income	J	ul '20 - Jun 21	-	Budget	\$ 01	ver Budget	% of	Budget
2020-2021 SOCCER	_				_			

020-2021 FOOTBALL	_							
Income	Ju	il '20 - Jun 21	-	Budget	\$ (Over Budget	% of Budg	jet
4111 · GATE RECEIPTS 4114 · SPONSORSHIPS 4116 · T-SHIRT& CONCESSIONS		31,980.00 35,000.00 0.00		0.00 35,000.00		31,980.00 0.00	100.0 100.0	00
Total Income	\$	66,980.00	\$	7,000.00	-	-7,000.00 24,980.00	0.0	-
Expense							100	10
6029 · MISCELLANEOUS EXP 7011 · OFFICIALS/ADJUDICATORS 7012 · EVENT PERSONNEL		0.00 7,683.30		1,000.00 43,000.00		-1,000.00 -35,316.70	0.0 17.8	
7012T · ATHLETIC TRAINER 7012 · EVENT PERSONNEL - Other	907. 8,26		0.00 35,0) 100.00	907. <u></u>	50 39.27	100.00% 23.60%	
Total 7012 · EVENT PERSONNEL	2	9,168.23		35,000.00		-25,831.77	25.00%	200
7013 · FACILITY COSTS 7014 · SECURITY		4,491.21		10,000.00		-5,508.79	44.9	
7015 · TROPHIES/MEDALS/AWARD:		1,317.50		12,000.00		-10,682.50	10.9	389
7013 · TROPHIES/MEDALS/AWARD:		1,551.25		2,750.00		-1,198.75	56.4	119
7018 · TRAVEL		139.72		500.00		-360.28	27.9	94%
7021 · PROGRAMS/PRINTING		0.00		1,000.00		-1,000.00	0.0	0%
7022 · SUPPLIES & EQUIPMENT		0.00		4,500.00		-4,500.00	0.0	0%
7114 · ARBITER FEES		70.40		2,000.00		-1,929.60	3.5	52%
Total Expense	_	86.10	_	0.00	1	86.10	100.0	10%
i otar Expense		24,507.71		111,750.00		-87,242.29	21.9	39
Net Income	\$	42,472.29	\$	(69,750.00)	\$	112,222.29	-60.89	00/

2020-2021 CROSS COU	-		lange of the lange		-			
Income	JL	ıl '20 - Jun 21	-	Budget	\$	Over Budget	% of	Budget
4111 · GATE RECEIPTS 4114 · SPONSORSHIPS 4116 · T-SHIRT& CONCESSIONS		17,940.00 17,000.00 11,000.00		0.00 17,000.00 4,000.00		17,940.00 0.00 7,000.00		100.00% 100.00% 275.00%
Total Income	\$	45,940.00	\$	21,000.00	-	24,940.00		218.76%
Expense 7012 · EVENT PERSONNEL 7012T · ATHLETIC TRAINER 7012 · EVENT PERSONNEL - Other	742 6,43	7 E.C.	1,00	0.00	-257	.50 67.72	74.25% 53.60%	
Total 7012 · EVENT PERSONNEL		7,174.78		13,000.00		-5,825.22	00.00 /8	55.19%
7014 · SECURITY		3,155.34		1,800.00		1,355.34		175.30%
7015 · TROPHIES/MEDALS/AWARDS 7017 · MEALS		2,531.20		2,600.00		-68.80		97.35%
7021 · PROGRAMS/PRINTING		195.85		500.00		-304.15		39.17%
7022 · SUPPLIES & EQUIPMENT		446.74		1,000.00		-553.26		44.67%
7114 · ARBITER FEES		2,655.90 16.80		3,000.00		-344.10		88.53%
Total Expense	\$	16,176.61	\$	0.00	-	16.80		100.00%
	Ψ	10,170.01	Ф	21,900.00		-5,723.39		73.87%
Net Income	\$	29,763.39	\$	(900.00)	\$	30,663.39		307.04%

Net Income	\$	(9,065.66)	\$	(42,250.00)	\$	33,184.34	-	21.46%
		9,065.66	\$	68,250.00		-59,184.34		13.28%
Total Expense	-		_	0.00		54.60		100.009
7114 · ARBITER FEES		54.60		5,000.00		-5,000.00		0.00
7026 · HOSPITALITY		62.57 0.00		5,200.00		-5,137.43		1.20
7022 · SUPPLIES & EQUIPMENT		566.66		1,200.00		-633.34		47.22
7021 · PROGRAMS/PRINTING		0.00		100.00		-100.00		0.00
7018 · TRAVEL		152.90		500.00		-347.10		30.58
7017 · MEALS		1,649.05		1,500.00		149.05		109.94
7015 · TROPHIES/MEDALS/AWARDS		2,002.14		6,500.00		-4,497.86		30.80
7013 · FACILITY COSTS		1,216.53		28,250.00		-27,033.47		4.31
7012 · EVENT PERSONNEL - Other Total 7012 · EVENT PERSONNEL	927.7	and the second se	25,0	00.00	-24,07	2.22	3.71%	
7012T · ATHLETIC TRAINER	288.7	2		50.00	-2,961	.25	8.89%	
7011 · OFFICIALS/ADJUDICATORS 7012 · EVENT PERSONNEL		3,361.21		20,000.00		-16,638.79		16.81
Expense								
i otal mcome		0.00	\$	26,000.00		-26,000.00		0.0
4116 · T-SHIRT& CONCESSIONS Total Income		0.00		4,000.00		-4,000.00		0.0
4114 · SPONSORSHIPS		0.00		22,000.00		-22,000.00		0.0
4111 · GATE RECEIPTS		0.00		0.00		0.00		100.00
Income	Jul	20-301121	-	Budget	\$0	ver Budget	% of	Budge
		'20 - Jun 21		Decile			the second s	

and the second se	J	ul '20 - Jun 21		Budget	\$ Over Budget	9/ af D 1	
Income				Julia	¢ over budget	% of Budge	
4111 · GATE RECEIPTS							
4111-01 · GATE RECEIPTS (RESERVED)	-36	0.00	0	.00	-360.00	100.00/	
4111-02 · COMP PASS	0.00		0	00	590.00	100.0%	
4111 · GATE RECEIPTS - Other	177	,240.00		0,000.00	137,240.00	100.0%	
Total 4111 · GATE RECEIPTS	176,880.00			40,000.00	136,880.00	443.1%	
4114 · SPONSORSHIPS	87,500.00			103,500.00	-16,000.00	442.2	
4115-01 · BANQUET INCOME		0.00		0.00		84.5	
4116 · T-SHIRT& CONCESSIONS				0.00	0.00	0.0	
4116 · T-SHIRT& CONCESSIONS - Other	33,	00.00	24	4,000.00	9,000.00	137.5%	
Total 4116 · T-SHIRT& CONCESSIONS		33,000.00		24,000.00	9,000,00	137.5%	
4119 · WRESTLING ASSESSMENT FEES		5,615.00		10,000.00	-4,385.00	56.29	
4126 · CORPORATE SHARE	_	0.00 0	1	0.00	0.00	0.09	
otal income	\$	302,995.00	\$	177,500.00	\$125,495.00	170.79	
xpense							
7011 · OFFICIALS/ADJUDICATORS		32,105.04		88 000 00	ALL ALL ALL		
7012 · EVENT PERSONNEL		02,100.04		88,000.00	-55,894.96	36.5%	
7012T · ATHLETIC TRAINER	3.49	9.38	8.8	300.00	5 000 00	22.00	
7012 · EVENT PERSONNEL - Other		33.70		8,500.00	-5,300.62	39.8%	
Total 7012 · EVENT PERSONNEL	-	64.133.08	-	157,300.00	-87,866.30	40.8%	
7013 · FACILITY COSTS		22,909.24		36,000.00	-93,166.92	40.8%	
7014 · SECURITY		19,079.74		37,750.00	-13,090.76	63.6%	
7015 · TROPHIES/MEDALS/AWARDS		10,104.95		10,500.00	-18,670.26	50.5%	
7017 · MEALS		1,661.96		1,500.00	-395.05	96.2%	
7018 · TRAVEL		3,847.31		1,000.00	161.96 2,847.31	110.8%	
7021 · PROGRAMS/PRINTING		2,236.64		9,250.00	-7,013.36	384.7%	
7022 · SUPPLIES & EQUIPMENT		7,416.82		18,500.00	-11,083.18	24.2%	
7025 · SCHOOL SHARE		-3,504.73		0.00	-3,504.73	40.1%	
7026 · HOSPITALITY		-30.37		14,500.00	-14,530.37	100.0%	
7028 · WEIGHT MGT		6,400.00		11,500.00	-5,100.00	-0.2%	
7031 · REUNION/HALL OF FAME EXPENSES		0.00		10,000.00	-10,000.00	55.7% 0.0%	
7114 · ARBITER FEES		342.80		0.00	342.80	100.0%	
otal Expense	\$	166,702.48	\$	395,800.00	-\$229,097.52	42.1%	
Net Income	\$	136,292.52	\$	(218,300.00)	\$354,592.52	-62.4%	

2020-2021 SWIMMING & I	DIVI	NG					-	
Income	J	ul '20 - Jun 21	-	Budget		\$ Over Budget	% of Budge	
4111 · GATE RECEIPTS 4114 · SPONSORSHIPS 4116 · T-SHIRT& CONCESSIONS Total Income	\$	0.00 0.00 0.00 -	\$	10,000.00 12,000.00 2,000.00 24,000.00	\$	-10,000.00 -12,000.00 -2,000.00 (24,000.00)	0.0% 0.0% 0.0% 0.0%	
Expense								
7011 · OFFICIALS/ADJUDICATORS 7012 · EVENT PERSONNEL		1,850.00		5,500.00		-3,650.00	33.6%	
7012T · ATHLETIC TRAINER 7012 · EVENT PERSONNEL - Other	412 1,29	50 90.80	600.00 3,500.00		-187.50 -2,209.20		68.8% 36.9%	
Total 7012 · EVENT PERSONNEL 7014 · SECURITY 7015 · TROPHIES/MEDALS/AWARDS 7017 · MEALS 7021 · PROGRAMS/PRINTING 7022 · SUPPLIES & EQUIPMENT 7026 · HOSPITALITY 7113 · CC PROCESSING FEES fotal Expense		1,703.30 796.00 2,204.00 80.78 306.66 325.00 47.88 46.20		4,100.00 3,750.00 2,500.00 100.00 500.00 3,000.00 1,500.00 0.00		-2,396.70 -2,954.00 -296.00 -19.22 -193.34 -2,675.00 -1,452.12 46.20	41.5% 21.2% 88.2% 80.8% 61.3% 10.8% 3.2% 100.0%	
	\$	7,359.82	\$	20,950.00	\$	(13,590.18)	35.1%	
Net Income	\$	(7,359.82)	\$	3,050.00	\$	(10,409.82)	-241.3%	

2020-2021 WRESTLING			1		10		
Income	-	lul '20 - Jun 21		Budget	9	Over Budget	% of Budge
4111 · GATE RECEIPTS 4114 · SPONSORSHIPS 4116 · T-SHIRT& CONCESSIONS 4119 · WRESTLING ASSESSMENT FEES Total Income	\$	43,820.00 25,000.00 10,000.00 5,615.00 84,435.00	\$	30,000.00 25,000.00 10,000.00 10,000.00 75,000.00	\$	13,820.00 0.00 -4,385.00 9,435.00	146.19 100.09 100.09 56.29 112.69
Expense						0,100.00	112.07
7011 · OFFICIALS/ADJUDICATORS 7012 · EVENT PERSONNEL		8,482.62		10,000.00		-1,517.38	84.8%
7012T · ATHLETIC TRAINER 7012 · EVENT PERSONNEL - Other		47.50 868.89		00.00		52.50 31.11	44.9% 72.9%
Total 7012 · EVENT PERSONNEL 7013 · FACILITY COSTS 7014 · SECURITY 7015 · TROPHIES/MEDALS/AWARDS 7017 · MEALS 7018 · TRAVEL 7021 · PROGRAMS/PRINTING 7022 · SUPPLIES & EQUIPMENT 7028 · WEIGHT MGT 7113 · CC PROCESSING FEES		23,216.39 9,367.40 3,180.00 2,242.35 1,350.51 300.00 331.66 5,022.91 6,400.00 100.20		33,000.00 11,000.00 4,000.00 2,250.00 500.00 0.00 750.00 4,500.00 11,500.00 0.00		-9,783.61 -1,632.60 -820.00 -7.65 850.51 300.00 -418.34 522.91 -5,100.00 100.20	70.4% 85.2% 79.5% 99.7% 270.1% 100.0% 44.2% 111.6% 55.7%
otal Expense	\$	59,994.04	\$	77,500.00	\$	(17,505.96)	100.0%
Net Income	\$	24,440.96	\$	(2,500.00)	\$	26,940.96	77.4% -977.6%

Income		Jul '20 - Jun 21		Durdant		
4111 · GATE RECEIPTS		Jul 20 - Jul 21		Budget	\$ Over Budget	% of Budget
4111-01 · GATE RECEIPTS (RESERVED)	-3	60.00	0.0	0	-360.00	100 000
4111-02 · COMP PASS	0.	00	0.0	4	590.00	100.0%
4111 · GATE RECEIPTS - Other	9	,290.00	0.0	2/	91,290.00	100.0%
Total 4111 · GATE RECEIPTS	-	90,930.00	-	0.00		100.0%
4114 · SPONSORSHIPS		42,500.00		46,500.00	90,930.00	100.0%
4115-01 · BANQUET INCOME		0.00		40,500.00	-4,000.00	91.4%
4116 · T-SHIRT& CONCESSIONS		19,000.00		8,000.00	0.00	0.0%
Total Income	\$	152,430.00	\$	54,500.00	11,000.00	237.5%
			Ψ	54,500.00	\$97,930.00	279.7%
Expense						
7011 · OFFICIALS/ADJUDICATORS		10,060,42		60,000.00	40.000 50	
7012 · EVENT PERSONNEL				00,000.00	-49,939.58	16.8%
7012T · ATHLETIC TRAINER	74	9.38	4 0	00.00	-3,250.62	10 -01
7012 · EVENT PERSONNEL - Other	19	373.47	10000	,000.00	-80.626.53	18.7%
Total 7012 · EVENT PERSONNEL		20,122.85		104,000.00		19.4%
7013 · FACILITY COSTS		9,245.63		20,000.00	-83,877.15	19.3%
7014 · SECURITY		9,416.77		25,000.00	-10,754.37	46.2%
7015 · TROPHIES/MEDALS/AWARDS		2,517.00		2,750.00	-15,583.23	37.7%
7017 · MEALS		102.48		400.00	-233.00	91.5%
7021 · PROGRAMS/PRINTING		1,116.66		7,000.00	-297.52	25.6%
7022 · SUPPLIES & EQUIPMENT		769.30		9,000.00	-5,883.34	16.0%
7025 · SCHOOL SHARE		-3,504.73		9,000.00	-8,230.70	8.5%
7026 · HOSPITALITY		778.01		10,000.00	-3,504.73	100.0%
7031 · REUNION/HALL OF FAME EXPENSES		0.00		10,000.00	-9,221.99	7.8%
7114 · ARBITER FEES		88.20		0.00	-10,000.00	0.0%
Total Expense	\$	50,712.59	\$		88.20	100.0%
	-	00,112.00	Ψ	248,150.00	-\$197,437.41	20.4%
Net Income	\$	101,717.41	\$	(193,650.00)	\$295,367.41	-52.5%

2020-2021 SPIRIT						
	Jul '2	0 - Jun 21	Bud	get	\$ Over Budget	% of Budget
Income 4111 · GATE RECEIPTS 4114 · SPONSORSHIPS 4116 · T-SHIRT& CONCESSIONS		42,130.00 20,000.00		0.00 20,000.00	42,130.00 0.00	100.0%
4116 · T-SHIRT& CONCESSIONS - Other	4,000	.00	4,00	0.00	0.00	100.0%
Total 4116 · T-SHIRT& CONCESSIONS 4126 · CORPORATE SHARE		4,000.00		4,000.00	0.00	100.0%
Total Income	\$	66,130.00	\$	24,000.00	0.00 \$42,130.00	0.0%
Expense						
7011 · OFFICIALS/ADJUDICATORS 7012 · EVENT PERSONNEL		11,712.00		12,500.00	-788.00	93.7%
7012T · ATHLETIC TRAINER 7012 · EVENT PERSONNEL - Other	990.00 18,100		1,200 15,00		-210.00 3,100.54	82.5% 120.7%
Total 7012 · EVENT PERSONNEL 7013 · FACILITY COSTS 7014 · SECURITY 7015 · TROPHIES/MEDALS/AWARDS 7017 · MEALS 7018 · TRAVEL 7021 · PROGRAMS/PRINTING 7022 · SUPPLIES & EQUIPMENT 7026 · HOSPITALITY		19,090.54 4,296.21 5,686.97 3,141.60 128.19 3,547.31 481.66 1,299.61		16,200.00 5,000.00 5,000.00 3,000.00 500.00 1,000.00 1,000.00 2,000.00	2,890.54 -703.79 686.97 141.60 -371.81 2,547.31 -518.34 -700.39	117.8% 85.9% 113.7% 104.7% 25.6% 354.7% 48.2% 65.0%
7114 · ARBITER FEES	_	-856.26 108.20		3,000.00 0.00	-3,856.26 108.20	-28.5% 100.0%
Total Expense		48,636.03		49,200.00	-\$563.97	98.9%
Net Income	\$	17,493.97	\$	(25,200.00)	\$42,693.97	-69.4%

2020 - 2021 SPRING SP(-		-		and the second s	1
Income		ul '20 - Jun 21	-	Budget	\$ Over Budget	% of Budge
4111 · GATE RECEIPTS 4114 · SPONSORSHIPS 4116 · T-SHIRT& CONCESSIONS Total Income	\$	96,035.00 89,000.00 52,000.00 237,035.00	\$	88,000.00 89,000.00 52,000.00 229,000.00	8,035.00 0.00 0.00 \$8,035.00	109.19 100.09 100.09 103.59
Expense						
7011 · OFFICIALS/ADJUDICATORS 7012 · EVENT PERSONNEL		7,267.87		46,700.00	-39,432.13	15.6%
7012T · ATHLETIC TRAINER	4,84	6.88	10,2	50.00	-5,403.12	47.3%
7012 · EVENT PERSONNEL - Other	58,0)10.61	102,	500.00	-44,489.39	56.6%
Total 7012 · EVENT PERSONNEL		62,857.49		112,750.00	-49,892.51	55.7%
7013 · FACILITY COSTS		11,617.39		20,000.00	-8,382.61	58.1%
7014 · SECURITY		0.00		1,250.00	-1,250.00	0.0%
7015 · TROPHIES/MEDALS/AWARDS		17,537.90		16,350.00	1,187.90	107.3%
7017 · MEALS		4,467.75		10,300.00	-5,832.25	43.4%
7018 · TRAVEL		40.01		1,100.00	-1,059.99	3.6%
7021 · PROGRAMS/PRINTING		2,526.58		4,750.00	-2,223,42	53.2%
7022 · SUPPLIES & EQUIPMENT		14,312.50		20,750.00	-6,437.50	69.0%
7114 · ARBITER FEES		340.55	-	0.00	340.55	100.0%
Fotal Expense	\$	120,968.04	\$	233,950.00	-\$112,981.96	51.7%
Net Income		\$116,066.96	\$	(4,950.00)	\$121,016.96	-2,344.8%

		ul '20 - Jun 21				-
Income		ui 20 - Jun 21	-	Budget	\$ Over Budget	% of Budge
4111 · GATE RECEIPTS 4114 · SPONSORSHIPS 4116 · T-SHIRT& CONCESSIONS Total Income	-	21,860.00 24,000.00 10,000.00		30,000.00 24,000.00 10,000.00	-8,140.00 0.00 0.00	72.99 100.09 100.09
	\$	55,860.00	\$	64,000.00	-\$8,140.00	87.3%
Expense						
7011 · OFFICIALS/ADJUDICATORS 7012 · EVENT PERSONNEL		2,355.15		16,750.00	-14,394.85	14.1%
7012T · ATHLETIC TRAINER	605	.00	2,75	50.00	-2,145.00	22.0%
7012 · EVENT PERSONNEL - Other	5,76	60.42	22,0	00.00	-16,239.58	26.2%
Total 7012 · EVENT PERSONNEL 7013 · FACILITY COSTS		6,365.42		24,750.00	-18,384.58	25.7%
7014 · SECURITY		2,264.48		3,500.00	-1,235.52	64.7%
		0.00		500.00	-500.00	0.0%
7015 · TROPHIES/MEDALS/AWARDS 7017 · MEALS		1,295.00		1,300.00	-5.00	99.6%
7018 · TRAVEL		186.88		1,350.00	-1,163.12	13.8%
7011 · PROGRAMS/PRINTING		0.00		0.00	0.00	0.0%
7021 · SUPPLIES & EQUIPMENT		341.66		1,000.00	-658.34	34.2%
7114 · ARBITER FEES		555.30		750.00	-194.70	74.0%
Fotal Expense		44.10		0.00	44.10	100.0%
oral Cybellag	\$	13,407.99	\$	49,900.00	-\$36,492.01	26.9%
Net Income		\$42,452.01	\$	14,100.00	\$28,352.01	301.1%

2020 - 2021 GOLF						
	Jul	'20 - Jun 21	-	Budget	\$ Over Budget	% of Budget
Income 4114 · SPONSORSHIPS 4116 · T-SHIRT& CONCESSIONS Total Income		14,000.00 5,000.00 19,000.00	_	14,000.00 5,000.00 19,000.00	0.00 0.00 0.00	100.0% 100.0% 100.0%
Expense						
7011 · OFFICIALS/ADJUDICATORS 7012 · EVENT PERSONNEL		0.00		1,200.00	-1,200.00	0.0%
7012T · ATHLETIC TRAINER 7012 · EVENT PERSONNEL - Other	632.50 0.00)	0.00 1,20	0.00	632.50 -1,200.00	100.0% 0.0%
Total 7012 · EVENT PERSONNEL 7013 · FACILITY COSTS 7015 · TROPHIES/MEDALS/AWARDS 7017 · MEALS 7018 · TRAVEL 7021 · PROGRAMS/PRINTING 7022 · SUPPLIES & EQUIPMENT 7114 · ARBITER FEES		632.50 1,650.00 1,709.05 299.03 0.00 376.66 0.00 6.30		0.00 8,000.00 1,600.00 700.00 500.00 500.00 500.00 0.00	632.50 -6,350.00 109.05 -400.97 -500.00 -123.34 -500.00 6.30	100.0% 20.6% 106.8% 42.7% 0.0% 75.3% 0.0% 100.0%
Total Expense	\$	4,673.54	\$	13,000.00	-\$8,326.46	36.0%
Net Income		514,326.46		\$6,000.00	\$8,326.46	238.8%

г

	-		-		-		
Income	JL	il '20 - Jun 21	_	Budget	\$	Over Budget	% of Budge
4111 · GATE RECEIPTS 4114 · SPONSORSHIPS 4116 · T-SHIRT& CONCESSIONS Total Income	\$	16,810.00 19,000.00 13,000.00 48,810.00	\$	17,000.00 19,000.00 13,000.00		-190.00 0.00 0.00	98.99 100.09 100.09
	Ψ	40,010.00	φ	49,000.00	\$	(190.00)	99.6%
Expense 7011 · OFFICIALS/ADJUDICATORS 7012 · EVENT PERSONNEL		259.69		20,000.00		-19,740.31	1.3%
7012T · ATHLETIC TRAINER 7012 · EVENT PERSONNEL - Other	412.			00.00		87.50	20.6%
Total 7012 · EVENT PERSONNEL		4,206.08	0,00	10,000.00	-4,2	06.42	47.4%
7013 · FACILITY COSTS 7014 · SECURITY		1,755.96		1,000.00		-5,793.92	42.1%
7014 · SECORITY 7015 · TROPHIES/MEDALS/AWARDS		0.00		750.00		-750.00	0.0%
7017 · MEALS		1,050.60		1,200.00		-149.40	87.6%
7018 · TRAVEL		536.35		250.00		286.35	214.5%
7021 · PROGRAMS/PRINTING		40.01		0.00		40.01	100.0%
7022 · SUPPLIES & EQUIPMENT		466.66		750.00		-283.34	62.2%
7114 · ARBITER FEES		352.56		1,200.00		-847.44	29.4%
otal Expense	•	33.60		0.00	-	33.60	100.0%
	\$	8,701.51	\$	35,150.00	\$	(26,448.49)	24.8%
Net Income		\$40,108.49	\$	13,850.00		\$26,258.49	289.6%

2020 - 2021 TENNIS			-			
Income	Ju	'20 - Jun 21	-	Budget	\$ Over Budget	% of Budget
4114 · SPONSORSHIPS 4116 · T-SHIRT& CONCESSIONS Total Income	\$	13,000.00 7,000.00 20,000.00	\$	13,000.00 7,000.00 20,000.00	0.00 0.00 \$0.00	100.0% 100.0% 100.0%
Expense 7011 · OFFICIALS/ADJUDICATORS 7012 · EVENT PERSONNEL		3,880.00		8,750.00	-4,870.00	44.3%
7012T · ATHLETIC TRAINER 7012 · EVENT PERSONNEL - Other	921.2 1,500		1,500		-578.75 -1,000.00	61.4% 60.0%
Total 7012 · EVENT PERSONNEL 7015 · TROPHIES/MEDALS/AWARDS 7017 · MEALS 7021 · PROGRAMS/PRINTING 7022 · SUPPLIES & EQUIPMENT 7114 · ARBITER FEES		2,421.25 1,036.00 267.04 824.94 11.91 19.90		4,000.00 1,250.00 500.00 1,000.00 300.00 0.00	-1,578.75 -214.00 -232.96 -175.06 -288.09 19.90	60.5% 82.9% 53.4% 82.5% 4.0% 100.0%
fotal Expense	\$	8,461.04	\$	15,800.00	-\$7,338.96	53.6%
Net Income		\$11,538.96	\$	4,200.00	\$7,338.96	274.7%

	L.	ul '20 - Jun 21		D 1 1		-
Income	5	11 20 - Jun 21	-	Budget	\$ Over Budget	% of Budge
4111 · GATE RECEIPTS 4114 · SPONSORSHIPS 4116 · T-SHIRT& CONCESSIONS Total Income		57,365.00 19,000.00 17,000.00		41,000.00 19,000.00 17,000.00	16,365.00 0.00 0.00	139.99 100.09 100.09
	\$	93,365.00	\$	77,000.00	\$16,365.00	121.39
Expense						
7011 OFFICIALS/ADJUDICATORS 7012 · EVENT PERSONNEL		773.03		0.00	773.03	100.0%
7012T · ATHLETIC TRAINER	2,27	5.63	4,0	00.00	-1,724.37	56.9%
7012 · EVENT PERSONNEL - Other	46,9	56.61	70,	000.00	-23,043.39	50.9% 67.1%
Total 7012 · EVENT PERSONNEL		49,232.24	-	74,000.00	-24,767.76	66.5%
7013 · FACILITY COSTS		5,946.95		9,000.00	-3,053.05	66.19
7014 · SECURITY		0.00		2,500.00	-2,500.00	0.09
7015 · TROPHIES/MEDALS/AWARDS		12,447.25		12,000.00	447.25	103.7%
7017 · MEALS		3,178.45		5,000.00	-1,821.55	63.6%
7018 · TRAVEL		0.00		600.00	-600.00	0.0%
7021 · PROGRAMS/PRINTING		516.66		2,000.00	-1,483.34	25.8%
7022 · SUPPLIES & EQUIPMENT		13,392.73		10,000.00	3,392.73	133.9%
7114 · ARBITER FEES	-	236.65		0.00	236.65	100.0%
otal Expense	\$	84,714.28	\$	115,100.00	-\$30,385.72	73.6%
Net Income		\$8,650.72	\$	(38,100.00)	\$46,750.72	-22.7%

2020-2021 ACTIVITIES	-					
Income	-	lul '20 - Jun 21	Budget	-	Over Budget	% of Budge
4114 · SPONSORSHIPS 4116 · T-SHIRT& CONCESSIONS		3,500.00 500.00	8,000.00 3,000.00		-4,500.00	43.8%
Total Income	\$	4,000.00	\$	-	-\$7,000.00	16.7%
Expense						
7011 · OFFICIALS/ADJUDICATORS		0.00	5,750.00		-5,750.00	0.0%
7012 · EVENT PERSONNEL		503.50	5,900.00		-5,396.50	8.5%
7013 · FACILITY COSTS		0.00	1,000.00		-1,000.00	0.0%
7014 · SECURITY		0.00	1,150.00		-1,150.00	0.0%
7015 · TROPHIES/MEDALS/AWARDS		9,551.91	20,900.00		-11,348.09	45.7%
7017 · MEALS		0.00	1,800.00		-1,800.00	0.09
7018 · TRAVEL		0.00	1,000.00		-1,000.00	0.0%
7020 · SPONSORSHIPSA		0.00	1,000.00		-1,000.00	0.0%
7021 · PROGRAMS/PRINTING		1,490.00	1,600.00		-110.00	93.1%
7022 · SUPPLIES & EQUIPMENT 7026 · HOSPITALITY		7,227.20	3,600.00		3,627.20	200.8%
otal Expense	_	0.00	1,100.00		-1,100.00	0.0%
and Exhense	\$	18,772.61	\$ 44,800.00	\$	(26,027.39)	41.9%
Net Income	\$	(14,772.61)	\$ (33,800.00)	\$	19,027.39	43.7%

2020-2021 ALL SPORTS & ACTIVITIES

Income	-	Jul '20 - Jun 21		Budget	\$ Over Budget	% of Budge
4111 · GATE RECEIPTS			1.0			Budge
4111-01 · GATE RECEIPTS (RESERVED)		60.00	0.0	00	-360.00	100.0%
4111-02 · COMP PASS		00	0.0	00	0.00	0.0%
4111 · GATE RECEIPTS - Other	35	0,210.00	12	8,000.00	222,210.00	273.6%
Total 4111 · GATE RECEIPTS		349,850.00	_	128,000.00	221,850.00	
4114 · SPONSORSHIPS		283,000.00		315,500.00	-32,500.00	273.3%
4115-01 · BANQUET INCOME		0.00		0.00	-52,500.00	89.7%
4115 · ENTRY FEES		2,465.00		0.00		0.0%
4116 · T-SHIRT& CONCESSIONS				0.00	2,465.00	100.0%
4116S · SPIRIT SHIRT	0.0	00	0.0	0	0.00	
4116 · T-SHIRT& CONCESSIONS - Other	10	6,000.00		000.00	8,000.00	0.0%
Total 4116 · T-SHIRT& CONCESSIONS	-	106,000.00				108.2%
4119 · WRESTLING ASSESSMENT FEES		5,615.00		98,000.00	8,000.00	108.2%
4126 · CORPORATE SHARE		0.00		10,000.00	-4,385.00	56.2%
Total Income	\$	746,930.00	\$	0.00	0.00	0.0%
	Ŷ	740,350.00	Ф	551,500.00	\$195,430.00	135.4%
Expense						
6029 · MISCELLANEOUS EXP		0.00		1 000 00		
7011 · OFFICIALS/ADJUDICATORS		54,794.21		1,000.00	0.00	0.0%
7012 · EVENT PERSONNEL		54,794.21		228,450.00	-173,655.79	24.0%
7012T · ATHLETIC TRAINER	10	711.26				
7012 · EVENT PERSONNEL - Other		3,733.75		600.00	-14,888.74	41.8%
Total 7012 · EVENT PERSONNEL	130		336	,900.00	-198,166.25	41.2%
7013 · FACILITY COSTS		149,445.01		362,500.00	-213,054.99	41.2%
7014 · SECURITY		43,483.51		84,000.00	-40,516.49	51.8%
7015 · TROPHIES/MEDALS/AWARDS		23,552.58		56,450.00	-32,897.42	41.7%
7017 · MEALS		48,919.76		60,100.00	-11,180.24	81.4%
7018 · TRAVEL		6,942.01		16,600.00	-9,657.99	41.8%
7020 · SPONSORSHIPSA		4,254.74		4,300.00	-45.26	98.9%
7021 · PROGRAMS/PRINTING		0.00		1,000.00	-1,000.00	0.0%
7022 · SUPPLIES & EQUIPMENT		8,133.28		23,550.00	-15,416.72	34.5%
7023 · VISITING TEAM SHARE		31,750.23		56,050.00	-24,299.77	56.6%
7024 · HOST SCHOOL SHARE		0.00		0.00	0.00	0.0%
7025 · SCHOOL SHARE		0.00		0.00	0.00	0.0%
7026 · HOSPITALITY		-3,504.73		0.00	-3,504.73	100.0%
		-30.37		21,100.00	-21,130.37	-0.1%
7028 · WEIGHT MGT		6,400.00		11,500.00	-5,100.00	55.7%
7031 · REUNION/HALL OF FAME EXPENSES		0.00		10,000.00	-10,000.00	0.0%
7114 · ARBITER FEES		903.85	_	0.00	903.85	100.0%
otal Expense	\$	375,044.08	\$	936,600.00	-\$561,555.92	40.0%
Net Income	•	074 005 00				40.070
	\$	371,885.92	\$	(385,100.00)	\$ 756,985.92	-96.6%

2020-2021 STATE BASKETBALL CHAMPIONSHIPS - TICKET SALES

lindo	11CKets Sold 2020-2021	20/21	19/20 1	18/19 1	17/18 16	16/17	15/16	14/15
Soccer	Tickets Sold 5 10 15 Conv x3	2,705	5,854	7,652	7,704	7,785	9,897	9,280
Cross Country	Tickets Sold 5 10 1,794 0 1,794	1,794	3,930	4,041	3,529	3.234	4 037	3 605
Vollevball	15 Conv x							200
		0	19,658 1	12,238 1	12,538 11	11,615	11,266	10,457
Football 6-Man	lickets Sold 10 5	0	1.240	1 258	1 140	1 100	100	
Football 8-Man	-	0				2.691	1.569	7,026
Football AA	415 415	415				1,493	1,402	1.720
Football AAA		468				5,583	6,251	7,350
Football AAAA		697 607	11,/38 11	10,374 10		9,417	9,522	10,346
Football AAAAA	1,170 1,170	1,170				19,649	18,164 18,418	22,436
	0,130 0,130	3,198	59,226 61		62,957 54,	11	56,273	65,255
Swimming	lickets Sold 10 5							
D		0	1,764	1,649 1	1,651 1,	1,010	1,244	1,543
Wrestling	Iickets Sold 10 5 15 Conv x3 7,520 1,244 2,092	7,520	12,083 10	10,287 8	8.776 8.	8.161	8 507	8 673
Basketball - 1st Rd Basketball - State	Tickets Sold 10 5 50/150 Conv 0 0 0 0 0 5,192 2,324 2,868 0 0							
1st Rd 16+ State Only	5,192 2,324 2,868	5,192	70,319 121	121,203 132	132,065 115,241	100	130,710	122,924
Rasehall	10							
tock & Field 1A-3A	Z,039 1,4/5 1,426 Tickets Sold 10 5 3 260 1 881 5 7	2,899	0 2	7,859 10,	10,128 11,0	11,020	9,380	8,234
Track & Field 4A-6A Total Track		7.226	0 10	10 668 12	12 633 12 100	L		
Softhall	10						12,431	11,104
	Z,134 1,228 906 Tickets Sold 10 5 15 Conv x3	2,134	0 5	5,562 5,	5,095 5,0	5,059	4,913	3,574
Spirit Comp	,069 3,357 1,712	5,069	0 23,	23,317 19,	19,366 18,028		17,758	16,415
TOTAL		37,737	172,834 266,278	78 276,442	42 247,600		266,482 21	261,014
	20/21- 19/20- 18/19 18/198-17/18 16/17	16/17- 15/16- 14 15/16 14/15 13	14/15- 13/14- 13/14 12/13	- 12/13-	- 11/12-	Ŀ		
% Net Change	10 -4%	706	1	-	+			

3:53 PM8/18/2021



STUDENT ELIGIBILITY: SPECIALIZED SPORTS TRAINING

Action Item <u>x</u> Discussion Item <u>x</u> Referenda Item Non-Referenda Item

Presenter: Sally Marquez, Executive Director

Proposal:

6.9.2.C SPECIALIZED SPORT TRAINING

Transfer students who enroll in an NMAA-member school after attending a specialized sport training academy or school, shall be ineligible for varsity participation in that sport(s) for 180 school / 365 calendar days from the date of their enrollment. Specialized sport training programs include, without limitation, non-school sponsored sports training academies or facilities that recruit participants for specialized training. Specialized sport training programs do not include club or municipal sports teams.

Rationale:

The "Did Not Participate" provision was intended to allow transfer students the opportunity to participate at the varsity level in a sport not previously participated in the prior year. Since the bylaw is specific to interscholastic sports, transfer students who enroll after attending non-scholastic specialized sport training academies/schools have been able to utilize the rule to become immediately eligible, despite the rule's intent. This rule creates additional clarity and supports the premise that transfer students are ineligible for varsity participation in any sport participated in during the prior calendar year.

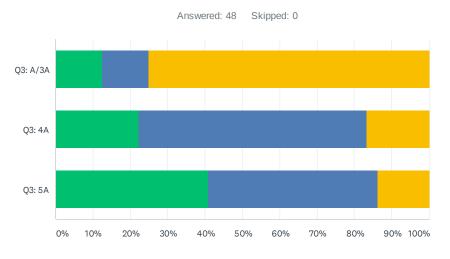
Budget Impact: N/A

NMAA Staff Recommendation: Approve

May 2021 NMAA Commission Recommendation: Approve*

*Did not take to Board as more discussion is needed regarding this item

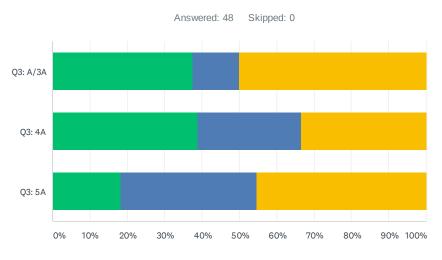
Q4 Which classification option would you prefer for boys' wrestling?





	1 CLASSIFICATION - A/5A	2 CLASSIFICATIONS - A/4A, 5A	3 CLASSIFICATIONS - A/3A, 4A, 5A	TOTAL
Q3: A/3A	12.50%	12.50%	75.00%	16.67%
	1	1	6	8
Q3: 4A	22.22%	61.11%	16.67%	37.50%
	4	11	3	18
Q3: 5A	40.91%	45.45%	13.64%	45.83%
	9	10	3	22
Total Respondents	14	22	12	48
	29.17%	45.83%	25.00%	

Q5 Which set of weight classes would you prefer for boys' wrestling?



12 - 108, 116, 124, 131, 138, 145, 152, 160, 170, 190, 215, 285
 13 - 107, 114, 121, 127, 133, 139, 145, 152, 160, 172, 189, 215, 285
 14 - 106, 113, 120, 126, 132, 138, 144, 150, 157, 165, 175, 190, 215, 285

	12 - 108, 116, 124, 131, 138, 145, 152, 160, 170, 190, 215, 285	13 - 107, 114, 121, 127, 133, 139, 145, 152, 160, 172, 189, 215, 285	14 - 106, 113, 120, 126, 132, 138, 144, 150, 157, 165, 175, 190, 215, 285	TOTAL
Q3: A/3A	37.50%	12.50%	50.00%	16.67%
	3	1	4	8
Q3: 4A	38.89%	27.78%	33.33%	37.50%
	7	5	6	18
Q3: 5A	18.18%	36.36%	45.45%	45.83%
	4	8	10	22
Total Respondents	14	14	20	48
	29.17%	29.17%	41.67%	

WRESTLING REGIONAL SURVEY

Instead of qualifying to the State Championships through a district tournament, would you be in favor of using a two-region format within each class to qualify to State?

COACH				
<u>Classification</u>	<u>Favor</u>	<u>Do Not Favor</u>	<u>% Favor</u>	<u>% Do Not Favor</u>
3A	2	7	22.22%	77.78%
4A	13	4	76.47%	23.53%
5A	14	9	60.87%	39.13%
4A/5A	27	13	67.50%	32.50%
All	29	20	59.18%	40.82%
AD				
Classification	Favor	Do Not Favor	<u>% Favor</u>	<u>% Do Not Favor</u>
<u>Classification</u> 3A	<u>Favor</u> 3	<u>Do Not Favor</u> 0	<u>% Favor</u> 100.00%	<u>% Do Not Favor</u> 0.00%
				<u> </u>
3A	3	0	100.00%	0.00%
3A 4A	3 7	0 5	100.00% 58.33%	0.00% 41.67%
3A 4A 5A	3 7 9	0 5 5	100.00% 58.33% 64.29%	0.00% 41.67% 35.71%
3A 4A 5A 4A/5A	3 7 9 16	0 5 5 10	100.00% 58.33% 64.29% 61.54%	0.00% 41.67% 35.71% 38.46%

NWCA FORFEIT DATA FOR NM

Weight	2020	2019	2018
106	46%	43%	43%
113	43%	46%	41%
120	34%	37%	30%
126	33%	31%	26%
132	32%	31%	35%
138	31%	37%	34%
145	35%	33%	30%
152	32%	38%	31%
160	27%	41%	32%
170	34%	38%	39%
182	44%	44%	40%
195	51%	51%	40%
220	42%	45%	48%
285	41%	49%	47%

State	2010-%	2011-%	2012-%	2013-%	2014-%	2015-%	2016 -%	2017%	2018	2019	2020
AL	NA	NA	NA	38%	40%	31	34%	34%	30%	33%	30%
AZ	27%	31%	31%	37%	37%	38%	37%	40%	40%	41%	42%
CO	NA	NA	NA	34%	33%	32	32%	34%	34%	34%	35%
FL	NA	NA	NA	25%	26%	NA	27%	27%	33%	25%	25%
DE	NA	NA	NA	NA	NA	20%	20%	26%	28%	28%	27%
GA	NA	NA	NA	19%	19%	20	21%	21%	19%	18%	20%
IA	23%	28%	29%	30%	30%	25%	27%	28%	30%	28%	30%
ID	NA	NA	NA	31%	37%	29	29%	27%	28%	30%	29%
KY	NA	NA	NA	NA	NA	41%	41%	43%	38%	36%	39%
LA	25%	30%	33%	41%	42%	42%	41%	38%	35%	32%	34%
MN											22%
MO	NA	28%	28%	32%	35%	34%	33%	34%	34%	35%	35%
NC	26%	28%	28%	30%	31%	29%	30%	31%	31%	34%	34%
ND	21%	23%	21%	27%	35%	27%	26%	26%	27%	27%	26%
NE	NA	NA	NA	36%	33%	28%	31%	32%	33%	33%	32%
NJ	18%	18%	18%	20%	19%	16%	19%	19%	22%	20%	20%
NM	NA	NA	NA	NA	NA	35%	35%	37%	37%	40%	37%
NV	22%	29%	31%	33%	NA	23%	30%	35%	34%	33%	38%
NY	24%	26%	27%	29%	31%	29%	28%	30%	29%	30%	28%
OR	NA	NA	NA	24%	26%	30%	28%	25%	31%	29%	31%
PA	21%	22%	23%	25%	25%	24%	25%	27%	27%	28%	26%
TN	26%	27%	29%	32%	31%	32%	31%	35%	33%	33%	32%
WI	NA	NA	NA	29%	29%	28%	29%	29%	28%	28%	29%
RI	NA	NA	27%	28%	34%						

Comparison Forfeit Data By State

BOYS' 2-CLASS SAMPLE ALIGNMENT

*(Numbers are from 2019-2020)



STANDARD DISTRICT ALIGNMENT

Wrestling - Class 5A (28 Schools)

District 1-5A	District 2-5A	District 3-5A	District 4-5A	District 5-5A
Atrisco (13)	Eldorado (13)	Alamogordo (8)	Carlsbad (13)	Albuquerque (11)
Cibola (10)	Farmington (13)	Centennial (12)	Clovis (?)	Capital (11)
Cleveland (14)	La Cueva (12)	Deming (13)	Hobbs (14)	Los Lunas (14)
Rio Rancho (14)	Piedra Vista (14)	Gadsden (10)	Roswell (12)	Manzano (12)
Volcano Vista (14)	Sandia (12)	Las Cruces (14)		Rio Grande (9)
	West Mesa (9)	Mayfield (6)		Santa Fe (9)
		Organ Mountain (9)		

*AVG 5A DISTRICT ENTRIES = 11.67

Wrestling - Class A/4A (37 Schools)

District 1-4A	District 2-4A	District 3/4-4A	District 5-4A	District 6-4A
Aztec (14)	Espanola (11)	Chaparral (2)	Belen (14)	Academy (14)
Bloomfield (11)	Los Alamos (14)	Goddard (10)	Grants (12)	Bernalillo (8)
Gallup (7)	Moriarty (11)	Ruidoso (10)	Highland (10)	Del Norte (10)
Kirtland (14)	Pojoaque (3)	Santa Teresa (9)	St. Pius (8)	Valley (8)
Miyamura (13)	Taos (8)	Silver (14)	Valencia (10)	Tucumcari (11)
Shiprock (2)	Robertson (13)	Cobre (14)	Pecos (5)	Foothill (2)
Newcomb (9)	St. Michael's (10)	Socorro (11)	Tierrra Encantada (4)	
Northwest (?)	West Las Vegas (14)			
Wingate (13)				

*AVG 4A DISTRICT ENTRIES = 9.88 *AVG A/3A DISTRICT ENTRIES = 9.64

Wrestling - Girls A-5A (65 Schools)

Distrie	ct 1 (34)	Distri	ict 2 (31)
Academy (1)	Moriarty (7)	Alamogordo (2)	Los Lunas (1)
Atrisco Heritage (8)	Newcomb (2)	Albuquerque (3)	Manzano (4)
Aztec (6)	Northwest	Belen (2)	Mayfield (2)
Bernalillo (4)	Piedra Vista (4)	Capital	Organ Mountain (2)
Bloomfield	Pojoaque Valley	Carlsbad (6)	Pecos
Cibola (2)	Rio Rancho (3)	Centennial (4)	Rio Grande (5)
Cleveland (3)	Robertson (4)	Chaparral (3)	Roswell (1)
Del Norte	Sandia (3)	Clovis	Ruidoso (2)
Eldorado	Shiprock	Cobre	Santa Fe
Espanola	St. Michael's	Deming	Santa Teresa (4)
Farmington (4)	Taos (2)	Gadsden	Silver (1)
Foothill	Tucumcari (1)	Goddard (2)	Socorro (7)
Gallup (2)	Valley	Grants (4)	St. Pius
Kirtland Central (4)	Volcano Vista (7)	Highland (10)	Tierrra Encantada
La Cueva (1)	West Las Vegas	Hobbs (4)	Valencia
Los Alamos (8)	West Mesa (6)	Las Cruces (4)	
Miyamura (9)	Wingate (7)		

BOYS' 2-CLASS SAMPLE ALIGNMENT

*(Numbers are from 2019-2020)

SAMPLE REGIONAL FORMAT

Wrestling - Class 5A (28 Schools)



Region 1-5A	Region 2-5A	Qualifiers	Qualifiers	Entries	%
Albuquerque (11)	Alamogordo (8)	16 x 14 =	224	322	0.7
Capital (11)	Atrisco (13)				
Cibola (10)	Carlsbad (13)				
Cleveland (14)	Centennial (12)	AVG ENTRIES			
Eldorado (13)	Clovis (?)	11.67			
Farmington (13)	Deming (13)				
La Cueva (12)	Gadsden (10)				
Manzano (12)	Hobbs (14)				
Piedra Vista (14)	Las Cruces (14)				
Rio Rancho (14)	Los Lunas (14)				
Sandia (12)	Mayfield (6)				
Santa Fe (9)	Organ Mountain (9)				
Volcano Vista (14)	Rio Grande (9)				
West Mesa (9)	Roswell (12)				

Wrestling - Class A/4A (37 Schools)

Region 1-4A	Region 2-4A	Qualifie
Aztec (14)	Academy (14)	16 x 14
Bloomfield (11)	Belen (14)	18 x 14
Espanola (11)	Bernalillo (8)	20 x 14
Gallup (7)	Chaparral (2)	
Kirtland (14)	Cobre (14)	
Los Alamos (14)	Del Norte (10)	A/4A AVG EN
Miyamura (13)	Foothill (2)	9.81
Newcomb (9)	Goddard (10)	
Northwest (?)	Grants (12)	A/3A AVG EN
Pecos (5)	Highland (10)	9.64
Pojoaque (3)	Moriarty (11)	
Robertson (13)	Ruidoso (10)	4A AVG EN
Shiprock (2)	Santa Teresa (9)	9.88
St. Michael's (10)	Silver (14)	
Taos (8)	Socorro (11)	
Tierrra Encantada (4)	St. Pius (8)	
Tucumcari (11)	Valencia (10)	
West Las Vegas (14)	Valley (8)	
Wingate (13)		

Wrestling - Girls A-5A (65 Schools)

Distrie	ct 1 (33)	District 2 (32)		
Albuquerque (3)	Pecos	Academy (1)	Highland (10)	
Aztec (6)	Piedra Vista (4)	Alamogordo (2)	Hobbs (4)	
Bloomfield	Pojoaque	Atrisco Heritage (8)	Las Cruces (4)	
Capital	Rio Rancho (3)	Belen (2)	Los Lunas (1)	
Cibola (2)	Robertson (4)	Bernalillo (4)	Mayfield (2)	
Cleveland (3)	Sandia (3)	Carlsbad (6)	Moriarty (7)	
Eldorado	Santa Fe	Centennial (4)	Organ Mountain (2)	
Espanola	Shiprock	Chaparral (3)	Rio Grande (5)	
Farmington (4)	St. Michael's	Clovis	Roswell (1)	
Gallup (2)	Taos (2)	Cobre	Ruidoso (2)	
Kirtland (4)	Tierrra Encantada	Del Norte	Santa Teresa (4)	
La Cueva (1)	Tucumcari (1)	Deming	Silver (1)	
Los Alamos (8)	Volcano Vista (7)	Foothill	Socorro (7)	
Manzano (4)	West Las Vegas	Gadsden	St. Pius	
Miyamura (9)	West Mesa (6)	Goddard (2)	Valencia	
Newcomb (2)	Wingate (7)	Grants (4)	Valley	
Northwest				

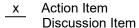
Qualifiers	Qualifiers	Entries	%
16 x 14 =	224	360	0.62
18 x 14 =	252	360	0.7
20 x 14 =	280	360	0.78

INTRIES INTRIES

NTRIES



FOOTBALL: FILM REQUIREMENT EXPANSION



x Referenda Item

Non-Referenda Item

Presenter:

Dusty Young, Associate Director

Current Bylaw:

7.15.1.M Film Requirement – Coaches are required to submit game film to the NMAA/NMOA Football Hudl account for each varsity contest. Film can be raw game footage and need not be clipped. Deadlines for submission after each contest are:

Thursday games – film must be submitted by 1:00 p.m. on Saturday Friday games – film must be submitted by 1:00 p.m. on Saturday Saturday games – film must be submitted by 10:00 a.m. on Sunday

Coaches can use the platform to exchange film between one another if they so choose, but the intent of the account is for internal use by the NMAA/NMOA staff and officials.

Proposed Change

Remove last sentence and add below verbiage:

The NMAA/NMOA Hudl Account will serve as an open library where all varsity game film is stored and can be accessed by coaches, officials, and NMAA/NMOA staff. Sanctions for failure to submit game film will be determined by the Executive Director.

Budgetary Impact: None

NMOA Executive Board: Approve (12-0)

Football Sports Specific Committee Recommendation: Approve

Football Coach Survey: Approximately 85% were in favor of this based on research done by Coach Dusty Giles

NMAA Staff Recommendation: Approve

NMAA Commission Recommendation:

Approve (14-0)



BASEBALL: BAT REGULATIONS

x Action Item Discussion Item

<u>x</u> R

x Referenda Item Non-Referenda Item

Presenter:

Dusty Young, Associate Director

Current Bylaws:

7.12.1.E. Bat Regulations: Wood/composite wood bats only will be used. See 7.12.6 for specifics.

7.12.6 Baseball Bats

Only wood or composite wood bats may be used. This rule shall be effective for ALL levels of high school play.

- A. Wood Bats Any single piece wood bat shall be deemed legal as long as it adheres to NFHS standards as listed in the baseball rules book. These standards state that a single piece wood bat must be no more than 36 inches in length with a barrel no more that 2 ³/₄ inches in diameter.
- B. Composite Wood Bats Composite wood bats shall be deemed legal as long as they adhere to NFHS standards which state that the bat must be BBCOR certified. This certification must be permanently displayed on the bat by way of a BBCOR stamp.

C. BBCOR Certified Metal/Composite Bats – ALL BBCOR metal/composite bats are illegal for use during NMAA sanctioned high school contests played in the state of New Mexico. These bats may, however, be used in practice and middle/junior high school competition.

Proposed Change

Beginning with the 2022-2023 school year (2023 baseball season), remove NMAA Bylaw 7.12.6 and edit 7.12.1.E to read as follows:

Bat Regulations: All legal bats as per NFHS Rules can be used.

Budgetary Impact:

Dependent upon school policy regarding the purchase of team bats versus athletes providing their own.

Baseball Sports Specific Committee Recommendation: Approve

Baseball Coach & A.D. Survey:

Coaches - In favor of change (40-26; 61%) Athletic Directors – In favor of change (36-28; 56%)

NMAA Staff Recommendation:

Approve

NMAA Commission Recommendation:

Approve (14-0)



GOLF: STATE QUALIFYING STANDARDS

x Action Item Discussion Item Referenda Item

x Non-Referenda Item

Presenter:

Tyler Dunkel, Assistant Director

Proposal:

Update Bylaws in Section 7.16.2 to reflect new qualifying standards for the State Golf Championships.

- Require that a school must play in a minimum of five tournaments as a team and individual golfers must play in a minimum of three tournaments to be eligible to compete in the State Golf Championships.
- Use of the iWanamaker rankings to qualify teams for the State Golf Championships other than the District Champion.
- The District Champion and the next three teams in classifications 4A & 5A and the next two teams in classification A-3A based on iWanamaker rankings will qualify for the State Championships. If a school participates in more than 5 tournaments, only their top 5 events will be used to calculate rankings.
- The top eight individual golfers in each classification based on iWanamaker rankings that are not already part of a qualifying team will be entered in to the State Championships.

Rationale:

The sports specific committee feels that this proposal will level the playing field by requiring a minimum number of team tournaments while also utilizing rankings to determine the best field of qualifiers for the State Championships.

Golf Sports Specific Committee Recommendation:

Approve

NMAA Staff Recommendation:

Approve

NMAA Commission Recommendation: Approve (14-0)



NMHSCA: ALL-STAR GAME FORMAT

- x Action Item
- x Referenda Item
- Discussion Item
- Non-Referenda Item

Presenter:

Buster Mabrey, NMHSCA Executive Director

Current Bylaws:

7.6.22 All-Star Games

- A. All-star games must be sanctioned/approved by the NMAA Commission to comply with NCAA regulations regarding scope and number, when applicable.
- B. Each contest must be sponsored or co-sponsored by the New Mexico High School Coaches Association.
- C. Only graduating seniors are eligible to participate.
- D. Games must be held after the academic completion of the respective school year.
- E. Rules/policies of games shall be submitted to the NMAA for prior approval. All rules/regulations of the NMAA must be in effect to achieve sanctioning.
- F. Net proceeds from the game should be used for a charitable purpose.

Proposal:

Edit 7.6.22.D to read as follows:

Games must be held after the academic completion of the respective school year unless specific games are approved by the NMAA Commission & NMAA Board of Directors on a yearly basis.

The NMHSCA has also provided proposed dates for its 2021-2022 All-Star Games if the above is approved. (See attachment for these dates)

NMAA Staff Recommendation:

Approve

NMAA Commission Recommendation:

Approve bylaw change and propose that large and small school All-Star games be held at the same time (14-0)

Attachments:

NMHSCA All-Star Chile Bowl Proposal



NMHSCA All-Star Platform: Red or Green?

The NMHSCA is asking the NMAA to change Bylaw_7.6.22 -D

- **Current bylaw:** Games must be held after the academic completion of the respective school year
- New Proposed Bylaw: All-Star games must be held after the academic completion of the respective school year unless specific games are approved by the NMAA Commission & NMAA Board of Directors on a yearly basis.

New Mexico All-Star Chile Bowl: Red vs. Green

- All-Star teams are drafted by all-star drafting committee to play on a Red Chile Team or Green Chile Team? rather than selected within geographical regions. Athletes from the same school will be playing against each other.
- Each District ranks athletes by position and no athlete can be drafted outside of that ranking by position.
- The NMHSCA will choose all-star drafting committees.
- Small School = 1A-3A; Large School = 4A/5A; Football is 6Man 3A for & 4A-6A School

Benefits of All-Star Games during School Year

- Athletes are more physically and mentally prepared to compete in an all-star game, which is safer for athletes.
- Athletes can be held accountable helping to alleviate the poor conduct of recent years.
- This is an opportunity to make the games more relevant and exciting in order to bring the games back to life.

Minimal Total Impact on participation in the next sport while promoting multi-sport participation

- Soccer & Cross-Country All-Stars are not impacted because the basketball season starts on Monday, November 15 and Soccer and Cross-Country all-star events will be on Friday and Saturday, November 13th.
- Volleyball All-Stars that play basketball will miss of 2 days of practice or 1 practice and 1 game three months from playoff competition.
- **Football All-Stars** that play basketball will miss three days of practice or games three months from playoff competition.
- **Basketball All-Stars** that participate in spring sports **will** miss two days of practice or days of competition. The All-Star Basketball games will be played on March 20, two months from Spring Championships.

NMHSCA All-Star Chile Bowl: Red or Green?

Soccer: Saturday, November 13 @ 2:00 & 4:00 Cross Country: Saturday, November 13 @ 2:00 & 4:00 Volleyball: Saturday, November 20th @ 2:00 pm & 4:00pm Football: Saturday, December 4th @ 1:00 & 4:00 Basketball: Saturday, March 19 @ TBA Marilyn Sepulveda Track Meet: Monday, April 11 Softball: Friday and Saturday, June 3rd & 4th Baseball: Friday and Saturday, June 3rd & 4th Tennis: Friday and Saturday, June 3rd & 4th



TRACK & FIELD: FULLY AUTOMATIC TIMING

Action Item х

Discussion Item

Referenda Item Non-Referenda Item

Presenters:

Sally Marguez, Executive Director Chris Kedge, Assistant Director Jackie Martinez, Assistant Director

Proposal: Beginning with the 2022-2023 school year, consider adjustment to NMAA Track Bylaw 7.22.1.L so that Fully Automatic Timing (FAT) is a requirement for state qualifying meets across all classes.

Current Bylaw:

All schools in classifications 4A thru 5A will be required to use Fully Automatic Timing (FAT) for all state qualifying track and field meets.

Proposed New Bylaw:

All schools will be required to use Fully Automatic Timing (FAT) for all state qualifying track and field meets.

Rationale: The use of Fully Automatic Timing for all state qualifying meets will ensure accurate times for seeding purposes and provide consistency amongst all classifications.

Budget Impact: There is a cost associated with both the purchase of a FAT system and/or the hiring of a timing crew.

NMAA Staff Recommendation: Approve

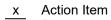
NMAA Commission Recommendation:

Discussion Item at August 25th Meeting. Recommended that this be implemented for the 2022-2023 school year.

Attachments: None



TRACK & FIELD: HYTEK REQUIREMENT



- Х **Discussion Item**
- Referenda Item Non-Referenda Item

Presenters:

Sally Marguez, Executive Director Chris Kedge, Assistant Director Jackie Martinez, Assistant Director

Proposal: Consider adjustment to NMAA Track Bylaw 7.22.1.K.1 so that Hytek software is used to submit qualifying results.

Current Bylaw:

The official results must be certified by the meet referee and sent to the NMAA office within a week of the conclusion of the meet.

Proposed New Bylaw:

It shall be required that track and field meet personnel submit all state qualifying meet results to the NMAA designated platform (MileSplit) by means of Hytek software.

Rationale: The use of Hytek software to submit meet results will standardize the practice across the state. It will also help to ensure hand-held results are submitted the same way as FAT results, thus making the process of building the state meet much more efficient.

Budget Impact: Hytek software would need to be purchased at approximately \$300.

NMAA Staff Recommendation: Approve

NMAA Commission Recommendation:

Discussion Item at August 25th Meeting. Recommended that this be implemented for the current school Year (2022 Track & Field Season).

Attachments: None



OUT-OF-SEASON COACHING - CONTACT ON SATURDAYS

x Action Item Discussion Item <u>x</u> Referenda Item Non-Referenda Item

Presenter: Sally Marguez, Executive Director

Proposal:

Amend the out-of-season coaching rule to permit Saturday contact.

7.4 OUT-OF-SEASON COACHING

During the off-season, a Coaching Staff is allowed 7.5 hours of total contact time per week, <u>Monday through Saturday, and only when school is in session</u>, (during days when school is in session only) to work with student athletes grades 8-12. Sports specific and sports specific conditioning classes are to be included within this allowable timeframe. This provision applies to all school coaches, paid and volunteer. This rule prohibits coaching these individuals on any team (school or non-school sponsored) out-of-season during the school year.

Rationale:

The out-of-season coaching rule was amended during the pandemic to allow for Saturday contact. The revision was generally well received by the membership and this proposal would make this change permanent.

Budget Impact: N/A

NMAA Staff Recommendation: Approve

NMAA Commission Recommendation: Approve (13-1)



OUT-OF-SEASON COACHING - MIDDLE / JR. HIGH SCHOOLS

x Action Item Discussion Item <u>x</u> Referenda Item

Non-Referenda Item

Presenter:

Sally Marquez, Executive Director

Proposal:

Amend the out-of-season coaching rule to provide middle school coaching staffs their own 7.5 hours of contact time.

7.4 OUT-OF-SEASON COACHING

During the off-season, a <u>each school's</u> Coaching Staff is allowed 7.5 hours of total contact time per week, (during days when school is in session only) to work with student athletes grades <u>8-12</u> <u>6-12</u>. Sports specific and sports specific conditioning classes are to be included within this allowable timeframe. This provision applies to all school coaches, paid and volunteer. This rule prohibits coaching these individuals on any team (school or non-school sponsored) out-of-season during the school year.

Rationale:

The out-of-season coaching rule was amended during the pandemic to allow middle school Coaching Staffs their own 7.5 hours of contact time, independent from the high school. The revision was generally well received by the membership and this proposal would make this change permanent.

Middle school / Junior high contact times would be separate from the high school, but those students would not be eligible to float between high school workouts and middle school / junior high workouts. Those schools / students would need to choose which level they intend to participate while out of season.

Budget Impact: N/A

NMAA Staff Recommendation: Approve

NMAA Commission Recommendation: Approve (14-0)



SCHOLASTIC ELIGIBILITY: 8TH GRADE CLEAN SLATE

<u>x</u> Action Item Discussion Item <u>x</u> Referenda Item

Non-Referenda Item

Presenter:

Sally Marquez, Executive Director

Proposal:

Reserve the scholastic eligibility clean slate rule only for incoming 9th graders who have not already participated in high school athletics.

9.4 INTERSCHOLASTIC ELIGIBILITY: SCHOLARSHIP

- A. A Student first participating at the sixth or seventh grade level may compete without reference to his/her immediate or previous scholastic record. The end of the first semester establishes the scholarship requirements for this Student.
- B. An eighth grade Student competing in interscholastic sports at the high school level has made his/her open enrollment choice. The Student may compete without reference to his/her immediate or previous scholastic record. The end of the first semester in 8th grade establishes the scholarship requirements for this Student. <u>The Student's eligibility to</u> participate shall be determined by the semester grading period immediately preceding participation.
- C. A ninth grade Student who has not previously competed in interscholastic sports at the high school level has his/her open enrollment choice. The Student may compete without reference to his/her immediate or previous scholastic record in eighth grade (last semester). The end of the first semester in 9th grade establishes the beginning of the scholarship requirements for this Student.

Rationale:

The clean slate rule was intended to provide freshmen making their open-enrollment choice the opportunity to compete without reference to their previous middle school grades.

8th grade students have not yet advanced beyond middle school and thus are still bound to their middle school scholastic record, regardless of a high school open enrollment choice.

Additionally, this rule creates a contradiction that allows ineligible 8th grade students the opportunity to participate immediately in high school sports while remaining ineligible for middle school sports.

Budget Impact: N/A

NMAA Staff Recommendation: Approve

NMAA Commission Recommendation: Approve (14-0)